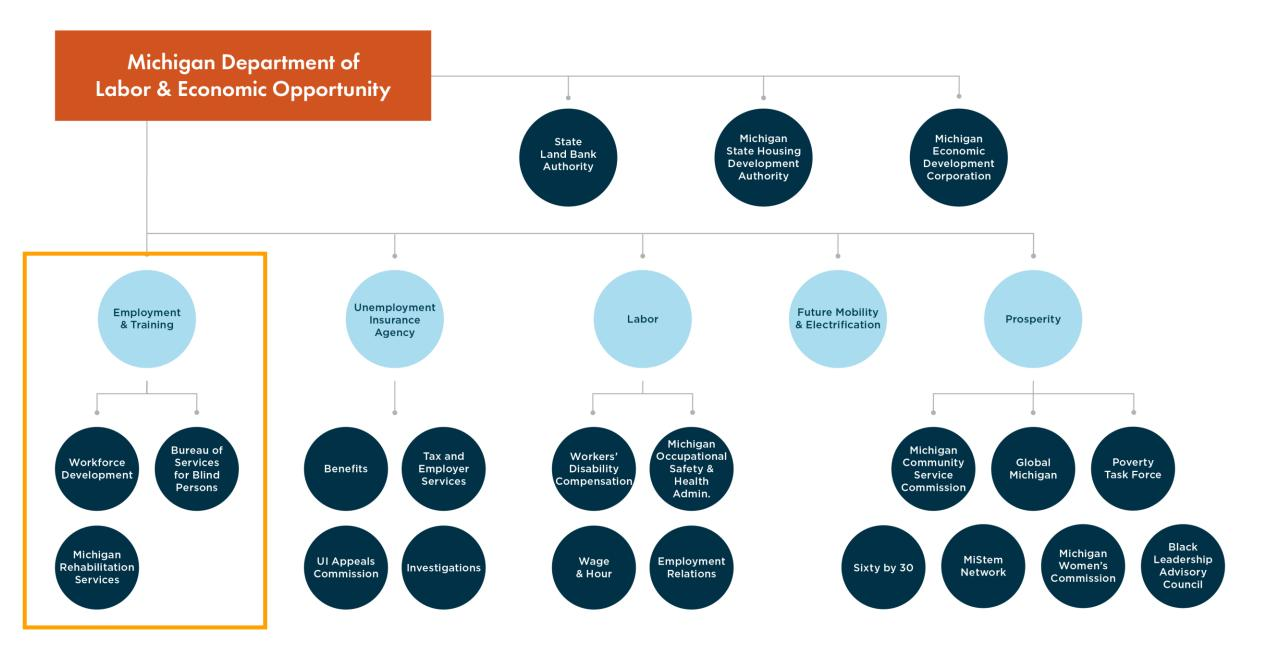
# MICHIGAN DEPARTMENT OF LABOR & ECONOMIC OPPORTUNITY

# **Employment & Training**

### Stephanie Beckhorn, LEO-E&T Director

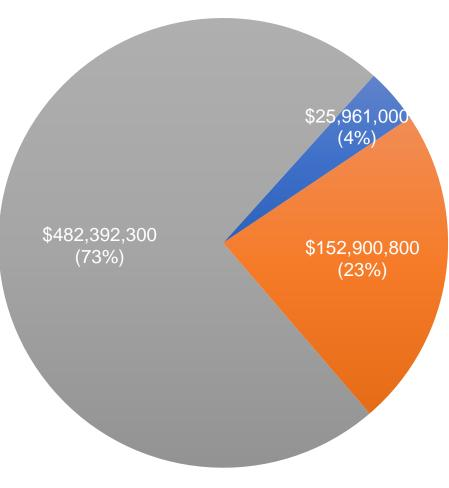




Budget FY22

# **FY22 Appropriations**

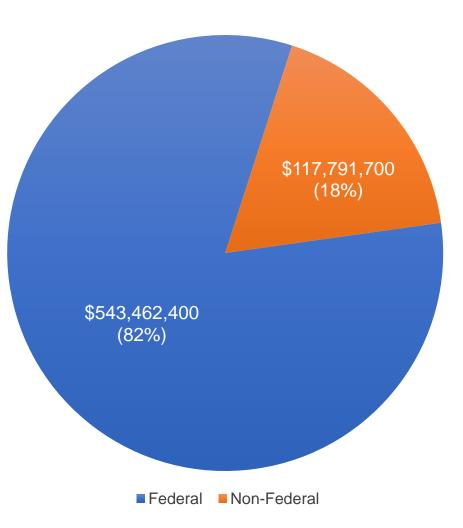
Total: \$661.25M



■BSBP ■MRS ■WD

### FY22 Federal / State Funding Breakdown

Total: \$661.25M



## **LEO's North Stars**





### "Good" / "Promising" job creation

Are we generating enough pathway jobs and making our economy more diverse?



### **ALICE rate**

Are we removing barriers to higher income and driving down poverty and at-risk populations?



### Sixty by 30

Does our educated workforce drive the state's economic competitiveness?



#### **Employers / Businesses Services**

- Partnering to **recruit**, **upskill & retain** valued employees.
- Helping **connect employers with job seekers** to meet their demand-driven needs.
- Providing **incentives** to increase the bottom line while building an inclusive and diverse workplace.



#### FY20 Outcomes

- More than **9,940** businesses / employers engaged.
- Supported numerous industries: advanced manufacturing, agriculture, building trades and construction, energy, healthcare, IT, mobility.



### Job Seeker / Individual Services

- Preparing residents for successful employment through programs that remove barriers, support self-sufficiency & provide smooth transitions.
- Providing opportunities for residents to **attain educational skills** necessary to transition in postsecondary education, job training & employment.
- Creating & sharing resources to assist Michiganders with finding opportunities to re-enter workforce.



#### **FY20 Outcomes**

• More than **444,000** individuals / participants / applicants served or supported.

# **Vocational Rehabilitation**



Provides individualized, specialized services to assist individuals with disabilities in becoming employed in a career, retaining employment and career advancement based on their current or potential skills and abilities in demand-driven occupations. Provides diagnostic evaluations and vocational counseling.

BSBP Budget	\$25.96 million
<b>BSBP</b> Participants	1,772

MRS Budget	\$130.7 million
MRS Participants	38,496

### **Independent Living**

Allows people to remain independent in their home and community.

BSBP Budget	\$1.165 million
<b>BSBP</b> Participants	502

MRS Budget	\$12 million
CIL Consumers Served	21,581

# **Vocational Rehabilitation**



### **Michigan Career & Technical Institute**

24/7 residential facility that allows participants to learn workforce readiness skills, attend training classes, and explore vocational goals.

Outcomes				
Number of Graduates in 2019-2020 School Year	173			
Graduation Rate	84%			
Employment Rate	82%			
Classroom Retention Rate	99%			

#### **BSBP Training Center**

24/7 residential vocational rehabilitation training center focused on instruction in adjustment to blindness that prepares individuals for workplace readiness and exploration on vocational goals.

Outcomes			
Number of Participants Served	156		

# **Vocational Rehabilitation**



### **Business Enterprise Program**

Training and licenses for 42 blind persons to manage food service operations in state and federal buildings and rest stops (147 sites).

Budget	\$2.4 Million
Gross Sales Program Total	\$7.1 million
Average Operator Income	\$46,178



### Going PRO Talent Fund

Demand-driven, short-term customized training.

Awards				
Total Awards	\$39 million			
Companies Receiving Awards	854			
Number of Employees to be Trained	29,692			
New Hires	11,483			
Current Employees	18,209			
New Apprentices*	2,189			

\*Apprentices included in both new hire and current employee totals.

### **Adult Education**

Assists adults in obtaining knowledge and skills for employment and economic self-sufficiency.

Budget	\$44.9 Million
Participants Served	28,567
Participants Earning High School Diploma or Equivalent	2,671
Participants Employed within 2 Quarters After Exit	8,432
Participants Employed within 4 Quarters After Exit	8,659

### P.A.T.H. & Food Assistance, Work / Training Programs

Helps move participants off public assistance to develop self-sustainability.

Budget	\$74 million			
Participants Served	14,608			
Outcomes				
Outcon	lies			
Work Participation Rate	36.1%			
Participants Employed	5,719			
Participants Enrolled in Education & Training Activity	3,392			

### **Registered Apprenticeships**

On-the-job training and related technical instruction, limited to zero debt incurred.

Outcomes				
Active Registered Apprenticeships	19,728			
New Registered Apprentices	6,502			
Registered Apprenticeship Completers	2,374			
Registered Apprenticeship Programs	1,181			

### Workforce Innovation & Opportunity Act

Supports adults, dislocated workers, youths and job seekers / employers.

Budget	\$115.89 million	Adults	Dislocated Workers	Youth	Job Seekers / Employers
Participants S	Served	7,843	2,447	4,282	176,052
Employment	2 <sup>nd</sup> Quarter After Exit	74.6%	88.9%	82.2%	70.5%
Employment	4 <sup>th</sup> Quarter After Exit	74.8%	85.1%	81.5%	69.96%
Median Earn	ings 2 <sup>nd</sup> Quarter After Exit	\$6,309	\$8,628	NA	NA
Credential At	tainment Rate	54.9%	27.6%	75.1%	NA

# **Partners / Stakeholders**

- Adult Education providers
- Business associations
- Community-action agencies
- Employers
- Industry collaboratives
- Labor organizations
- Local, state & federal government agencies
- Michigan Works! Agencies
- Post-secondary & secondary institutions
- Training providers







# **Questions?** Michigan.gov/LEO





MichiganTalent



**Michigan Talent**