# MDHHS: FY21 Budget Executive Recommendation Aging & Adult Services Agency

March 4, 2020

**Dr. Alexis Travis**, Senior Deputy Director, Aging & Adult Services Agency **Farah A. Hanley**, Senior Deputy Director, Financial Operations Administration

# **Aging & Adult Services Agency (AASA)**

#### Vision

For Michigan residents to live well and thrive as they age.

#### Mission

The Aging & Adult Services Agency provides statewide leadership, direction, and resources to support Michigan's aging, adult services, and disability networks, with the aim of helping residents thrive in the community setting they call home, and live with dignity, meaning, purpose, and independence.

### **Aging Network**

16 area agencies on aging and over 1,200 service providing agencies. All 83 counties.

#### **Programs and Services**

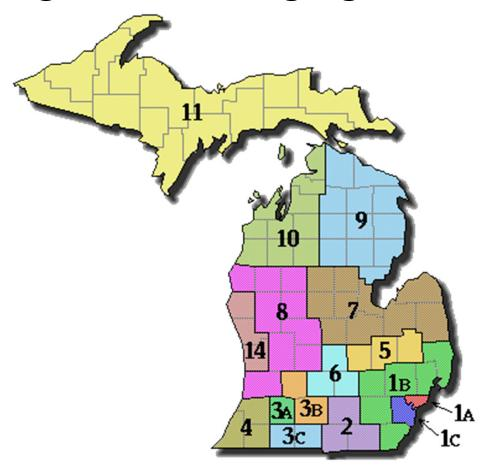
• Nutrition (home-delivered meals and congregate meals), in-home services, caregiver services, community services, and senior volunteer programs, etc.

### Goals (as outlined in federally-approved State Plan on Aging)

- Advocate for, inform, and empower those we serve.
- Help older adults maintain their health and independence at home and in their community.
- Promote elder and vulnerable adult rights and justice.
- Conduct responsible quality management and coordination of Michigan's aging network.



### **Area Agencies on Aging**



1A: Detroit AAA

1B: AAA-1B

1C: The Senior Alliance

2: Region 2 AAA

3A: 3A AAA

3B: 3B AAA

3C: Branch-St. Joseph AAA

4: Region IV AAA

5: Valley AAA

6: Tri-County AAA

7: Region VII AAA

8: AAA of Western MI

9: Region IX AAA

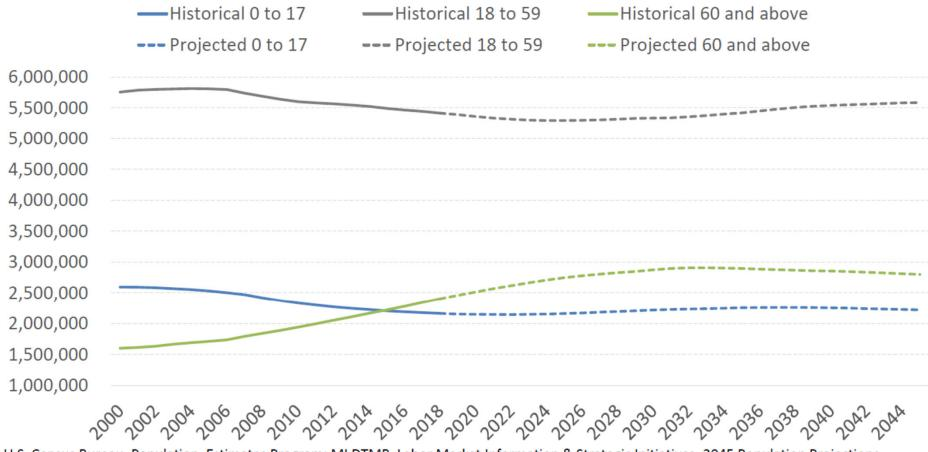
10: AAA of Northwest MI

11: UPCAP

14: Senior Resources



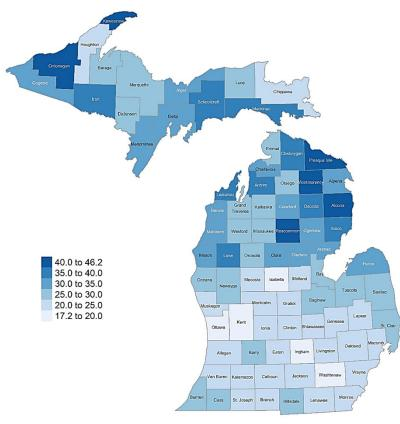
## Michigan Population by Age Grouping



Source: U.S. Census Bureau, Population Estimates Program; MI DTMB, Labor Market Information & Strategic Initiatives, 2045 Population Projections



### Percentage of Michigan's age population 60+



Source: U.S. Census Bureau, 2018 ACS 5-year estimates, Table S0101

- 2.4 million adults age 60 or older reside in Michigan (24.4% of population).
- 41% of adults age 60 or older are live alone, 31.4% of adults age 60 or older have a disability.
- Michigan's population of adults age 60 or over is expected to peak in 2034 at 2.9 million.
- The 85 and older population in Michigan is expected to grow by 94.5% from 2015



### FY19 AASA Highlights and Accomplishments

| Program                 | Program<br>Client Total | Meal/Services<br>Total | Snapshot   | Highlight  |
|-------------------------|-------------------------|------------------------|--|--|
| Home-Delivered<br>Meals | 52,543                  | 8,514,418              | <ul> <li>60% were at high nutritional risk</li> <li>40% were low-income</li> <li>76% reported difficulty cooking meals or shopping</li> </ul>  | In 2018* Michigan's aging network served the 5th highest total of home delivered meals nationwide – only the more populous states of New York, California, Texas and Florida served more meals.  *latest national data available       |
| Home Care<br>Services   | 23,124                  | 1,138,051              | <ul> <li>31% of clients were age 85 or older</li> <li>56% live alone</li> <li>53% had difficulty walking or climbing stairs</li> </ul>   | In 2018* Michigan's aging network provided the 8th largest total of home care service hours nationwide, including personal care, homemaker, chore, and case management services.   |
| Caregiver<br>Services   | 5,976                   | 849,617                | <ul> <li>74% provide daily care</li> <li>58% live with the person they care for</li> <li>43% reported that there "was no one else willing or able to help" them with caregiving</li> </ul> | AASA spearheaded the Developing Dementia<br>Dexterity project to better serve and support<br>persons with dementia and their caregivers. In<br>2018-19 the project reached 1,203 through<br>four participating Area Agencies on Aging. |

### **FY 2021 AASA Executive Recommendation**

| AASA Administration (47 FTEs)     | \$9,339,900   |
|-----------------------------------|---------------|
| Community services                | \$46,766,100  |
| Employment assistance             | \$3,500,000   |
| Nutrition services                | \$43,054,200  |
| Respite care program              | \$6,468,700   |
| Senior volunteer service programs | \$4,765,300   |
| Total                             | \$113,894,200 |

### Appropriated from:

| Federal revenues                   | \$60,843,900 |
|------------------------------------|--------------|
| Private revenues                   | \$1,020,000  |
| Michigan merit award trust fund    | \$4,068,700  |
| Other state restricted revenue     | \$2,000,000  |
| State general fund/general purpose | \$45,961,600 |



### **AASA Priorities**

#### Support and increase the direct care workforce

Establish a direct care workforce advisory committee, establish common competencies and explore partnerships to build and strengthen the career pipeline.

### Provide timely home and community-based services (HCBS)

Standardize waitlist definitions, develop recommendations to prevent re-hospitalizations and use service-mapping to ensure delivery in target population areas.

### Help Michiganders find appropriate services at the right time

Provide information and resources. Map out existing resources and design model for centralized hub and spoke.

#### Alzheimer's disease and related dementia

Elevate dementia as a public health issue through education, awareness and cross-sector collaboration.



Legislative Liaison: Emily Schwarzkopf

Phone: 517-241-1629

Website: www.michigan.gov/mdhhs

