

Leading Healthcare

Behavioral Health

Adam Carlson, Senior Director, Government & Political Affairs

Laura Appel, Chief Innovation Officer & Senior Vice President

Oct. 30, 2019

мна

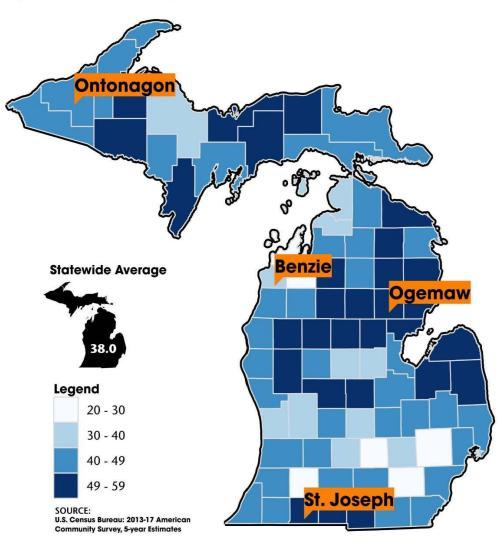
Hospital Facility Overview

- Facilities with integrated behavioral health services in inpatient: 72
 - Hospital Beds: 18,899
 - Substance Abuse Beds: 136
 - Psychiatric Beds: 1,164



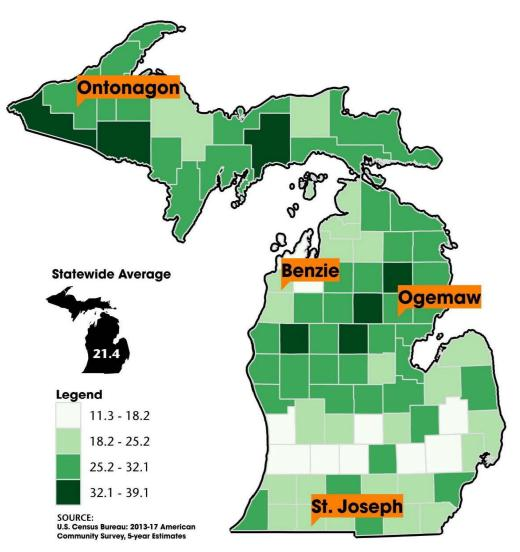
Education Rates

Percent of Persons 25 Years+ with High School Diploma or Less, 2017



Income Across the State

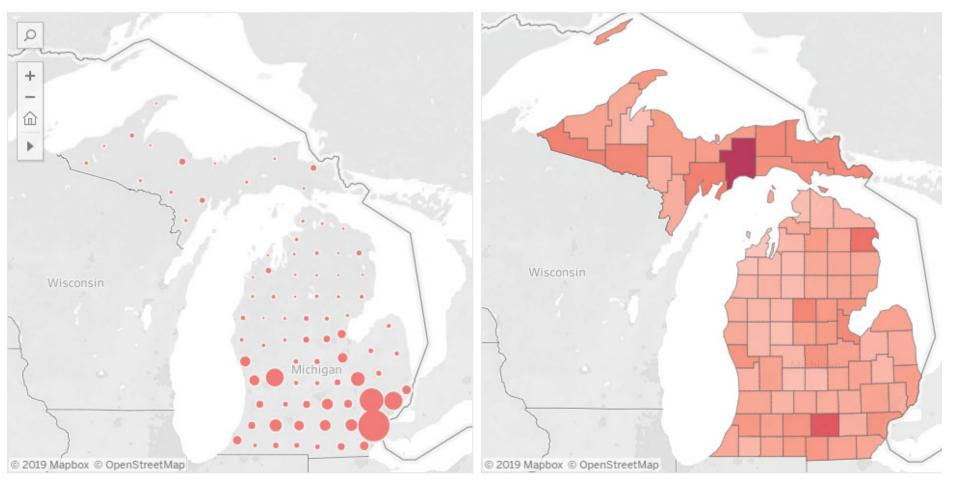
Percent of Households with Income Less than \$25,000 in 2017



Regional Breakdown

Mental Health Visits (2016-2018)

Mental Health Visits Per 100,000 population (2018)



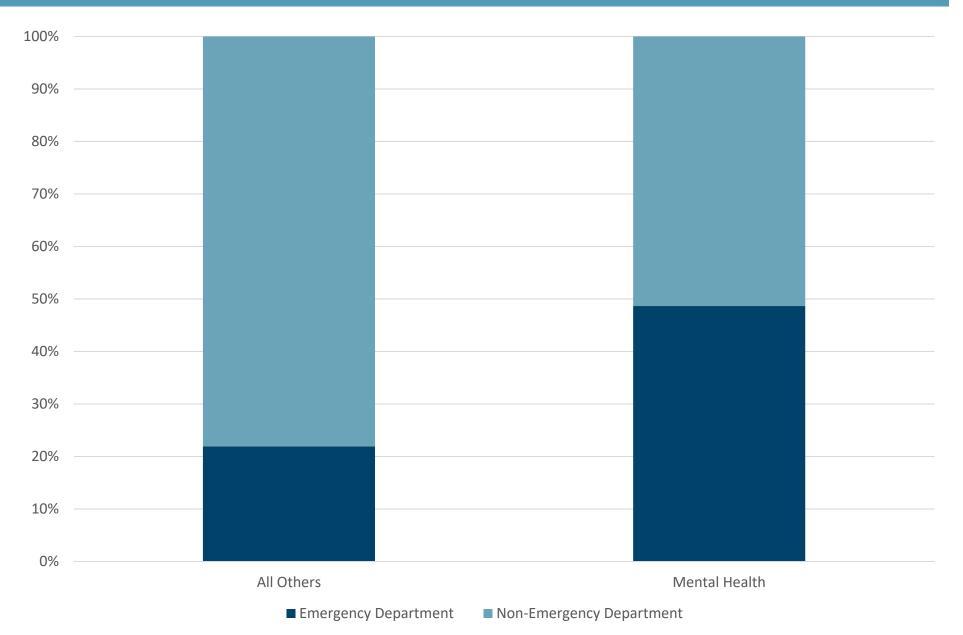
MHA

Behavioral Health Visits on the Rise

- **376,000** mental health visits to hospitals in 2018.
 - An increase of 4.9% from 2016 to 2018.
- **182,000** visits through Emergency Departments.

Michigan Health & Hospital Associatio

Emergency Department Usage Rate



Reasons for Visits

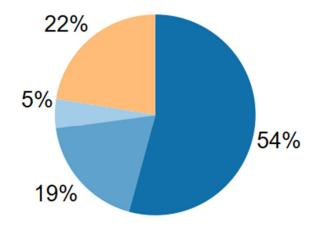
Mental Health Diagnosis Group Anxiety, Mood, and Personality Disorders Non-mood Psychotic Disorders

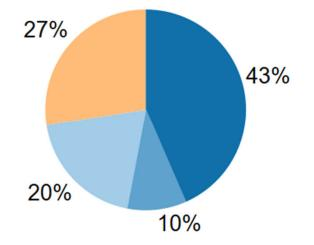
Other Disorders

Substance Use

Inpatient

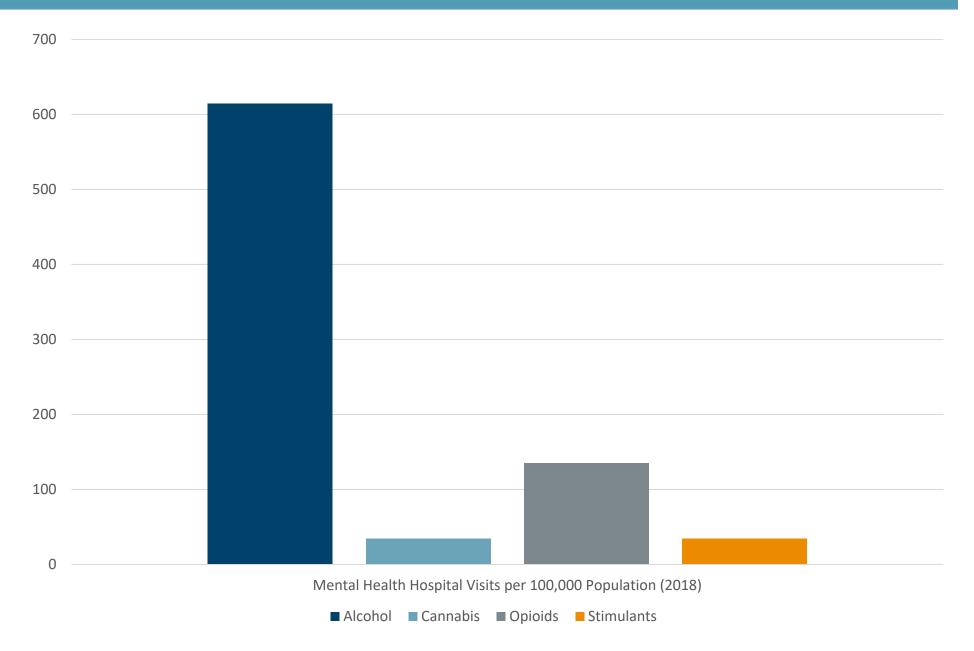
Outpatient





Michigan Health & Hospital Associatio

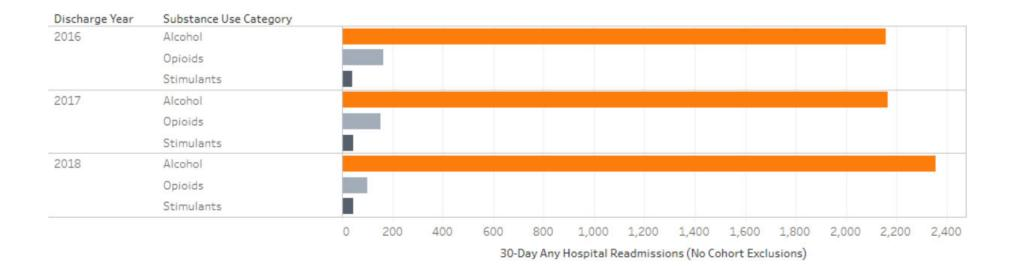
Substance Use Hospital Visits



Michigan Health & Hospital Associatio

МНА

Readmissions Among Substance Use



Michigan Health & Hospital Associatio

МНА

Readmission Rates by Length of Stay





Leading Healthcare

2112 University Park Drive | Okemos, MI 48864 (517) 323-3443 | www.mha.org

For more information, contact:

Adam Carlson | acarlson@mha.org Laura Appel | lappel@mha.org