#### **Consensus Revenue Estimating Conference**

# The US economic outlook and the expanding role of e-commerce

January 11, 2018

Chris G. Christopher, Jr., CBE, PhD Executive Director US Macro & Global Economics +1 781 301 9113 chris.christopher@ihsmarkit.com





Confidential. © 2018 IHS Markit™. All Rights Reserved

### Tax cuts will boost US economic growth in 2018-21

- The US economy has solid momentum entering 2018. With the Tax Cuts and Jobs Act (TCJA) taking effect, annual real GDP growth is projected to pick up from 2.2% in 2017 to 2.7% in 2018.
- The TCJA will boost US economic growth by 0.1 percentage point in 2018, 0.2 point in 2019 and 2020, and 0.1 point in 2021. Its impact on growth is neutral in 2022-25 and turns negative in 2026-27 when provisions expire and rising federal debt crowds out private investment.
- Consumer spending continues to drive US growth, supported by rising employment, household wealth, and real incomes (all helped by tax cuts).
- Business fixed investment will benefit from expanding global markets, an easing of regulatory policies, and a more competitive tax environment.
- Increasing household formation by young adults, low supplies of homes for sale, and rising prices will encourage more homebuilding.
- Consumer and business confidence have been elevated during 2017 and heading into 2018
- The Federal Reserve is expected to gradually raise the federal funds rate to a high near 3.5% in 2021, overshooting its long-run equilibrium of 2.75%.

Confidential. © 2018 IHS Markit™. All Rights Reserved.

2

## **US** economic growth by sector

Real GDP and its components						
Percent change	2017	2018	2019	2020		
Real GDP	2.2	2.7	2.6	2.0		
Consumption	2.7	2.7	2.5	2.2		
Residential investment	1.7	2.7	5.3	4.7		
Business fixed investment	4.8	5.5	5.0	3.5		
Federal government	-0.2	-0.4	-0.2	0.0		
State & local government	0.0	0.9	0.9	1.1		
Exports	3.4	5.3	4.3	3.7		
Imports	3.8	6.2	4.8	4.2		

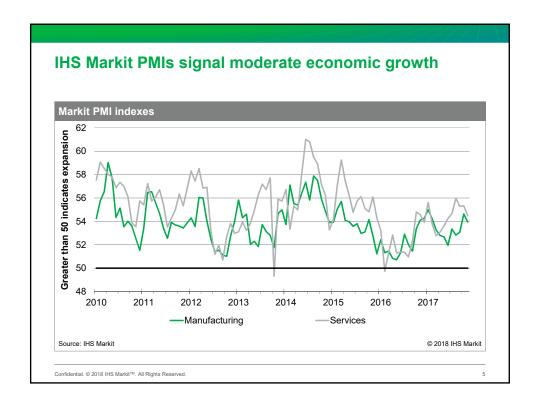
Source: IHS Markit © 2018 IHS Markit

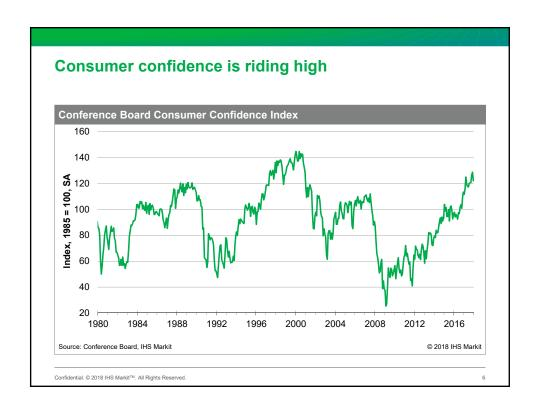
### Other key US indicators

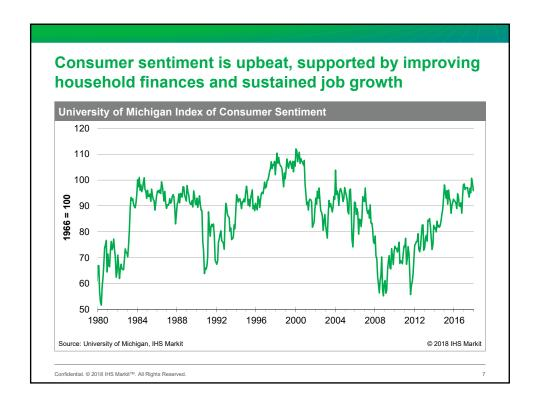
Key indicators						
Percent change	2017	2018	2019	2020		
Industrial production	1.9	3.3	3.0	2.2		
Payroll employment	1.5	1.6	1.5	0.7		
Light-vehicle sales (Million units)	17.2	16.9	16.8	16.8		
Housing starts (Million units)	1.21	1.29	1.40	1.45		
Consumer Price Index	2.1	1.7	1.9	2.8		
Core CPI	1.8	1.9	2.2	2.5		
Brent crude oil price (USD/barrel)	55	57	58	67		
Federal funds rate (%)	1.0	1.8	2.5	3.1		
10-year Treasury yield (%)	2.3	3.0	3.5	3.7		

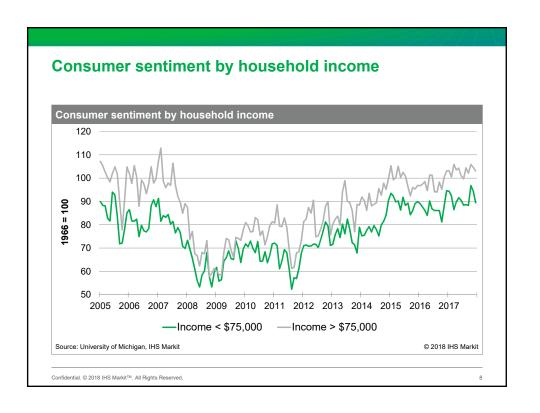
Source: IHS Markit © 2018 IHS Markit

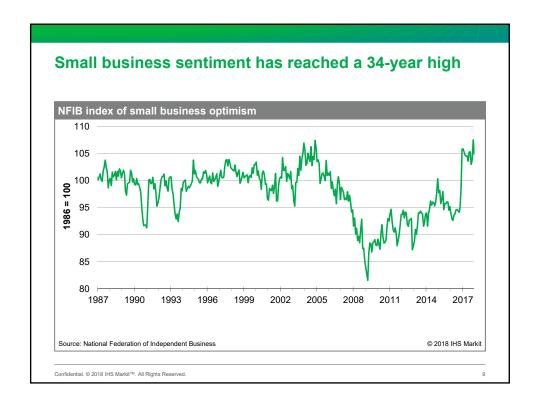
Confidential. © 2018 IHS Markit™. All Rights Reserved.



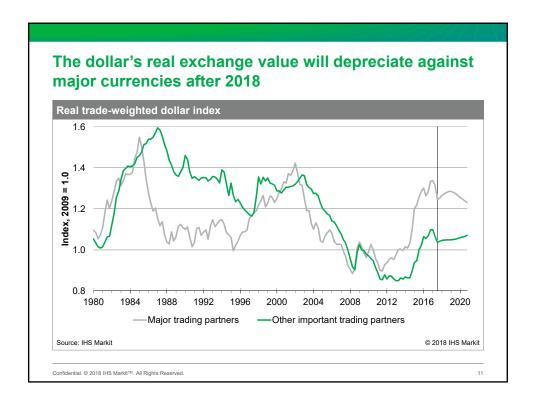


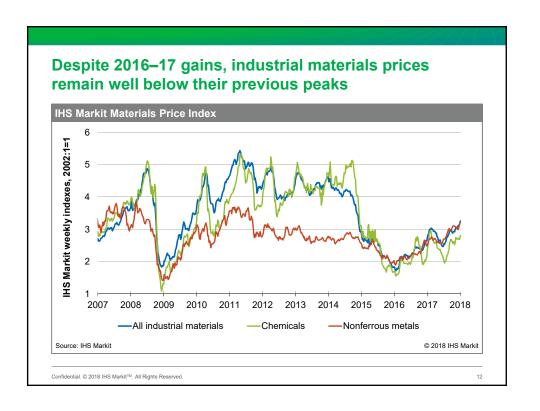


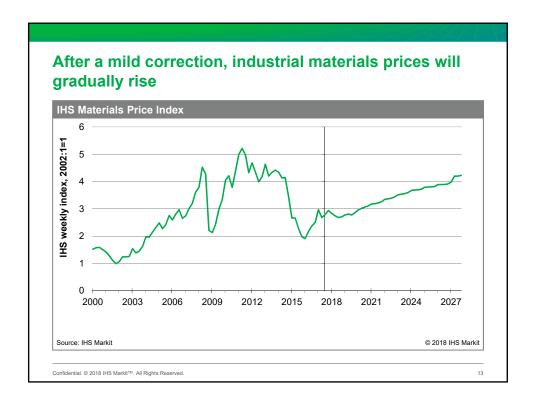


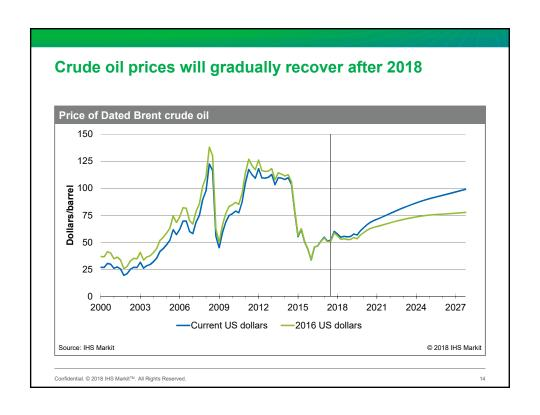


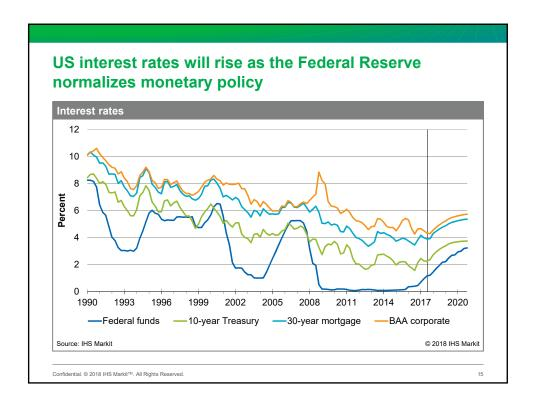


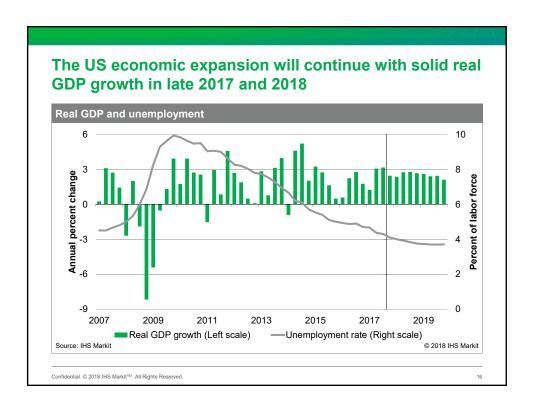


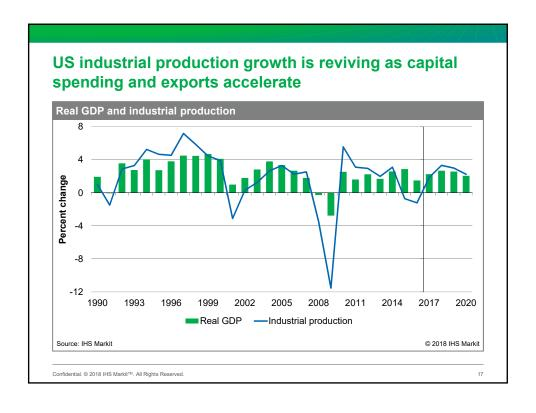


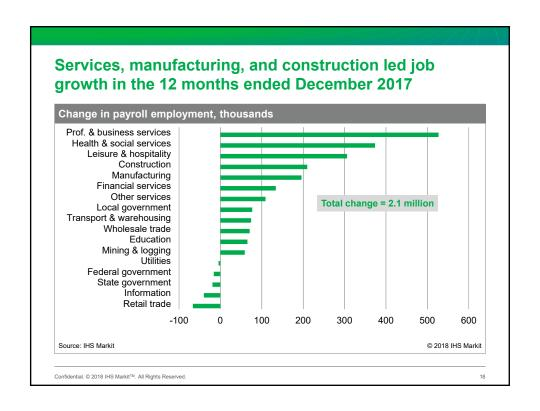


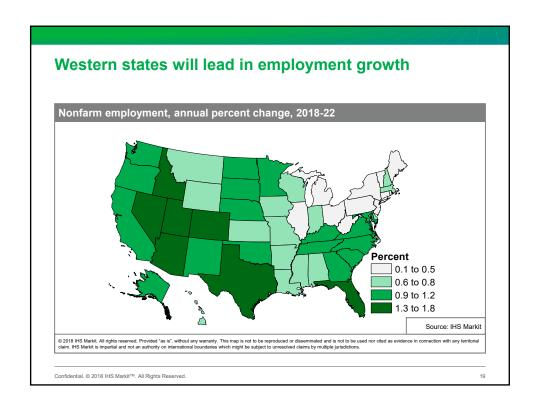


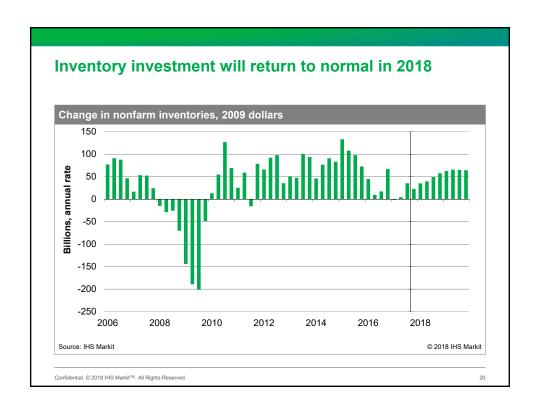


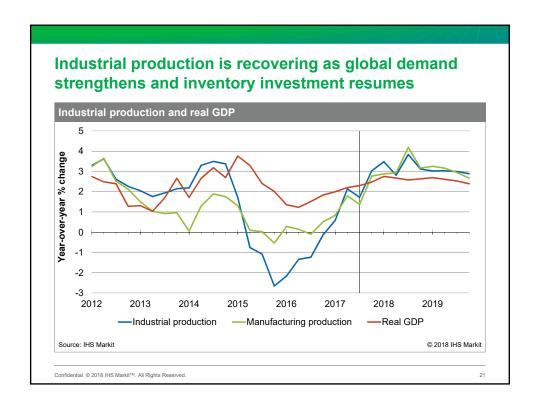


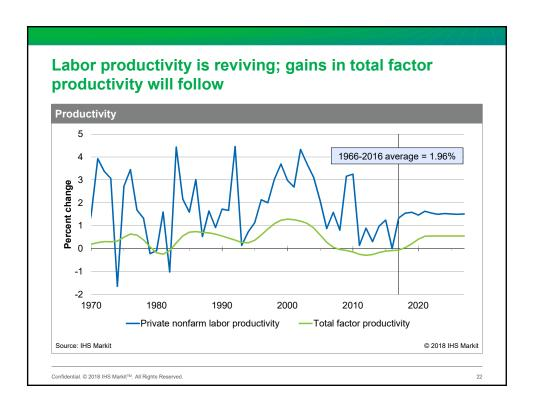


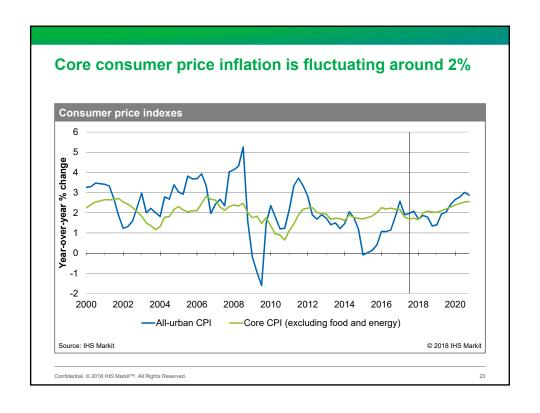


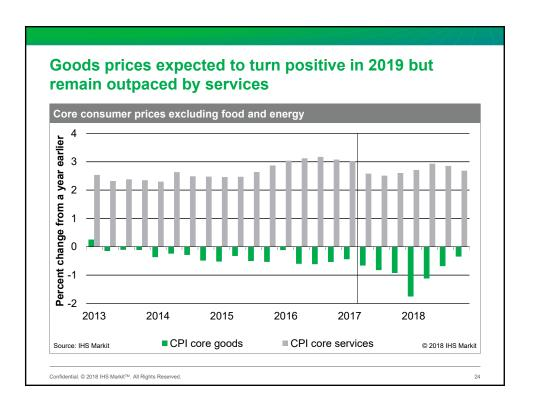


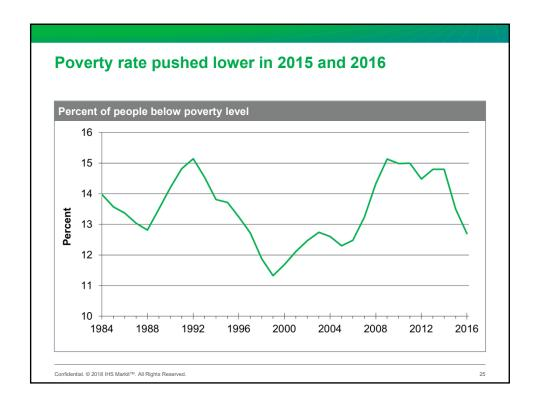


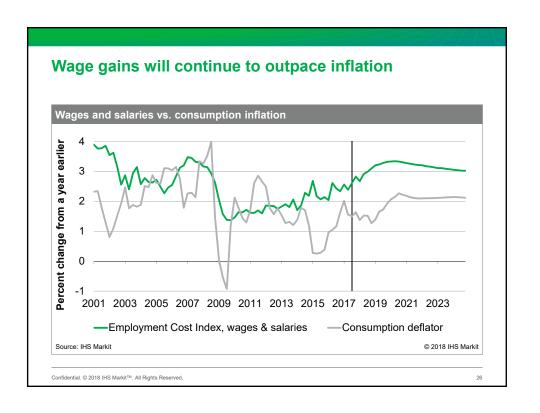


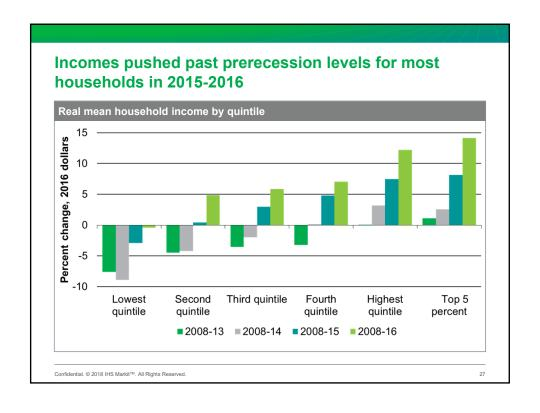


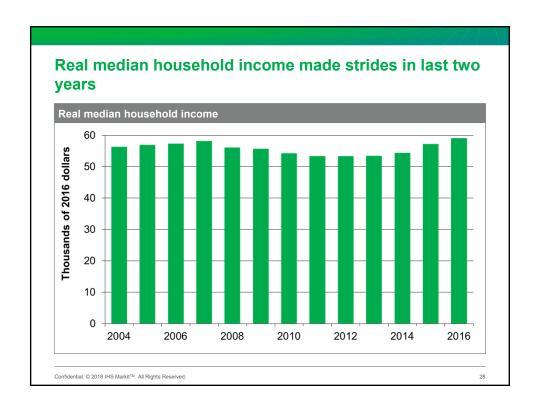


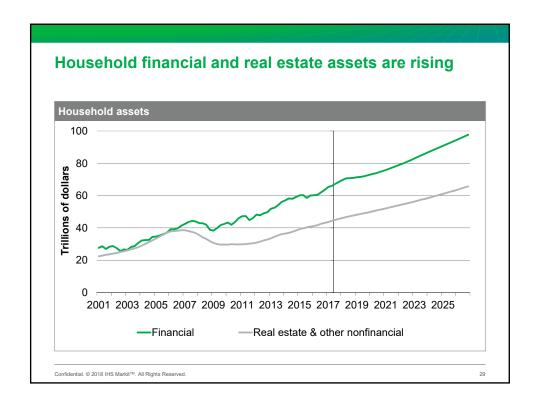


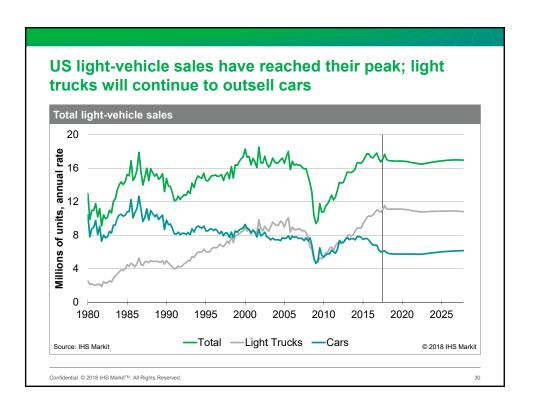








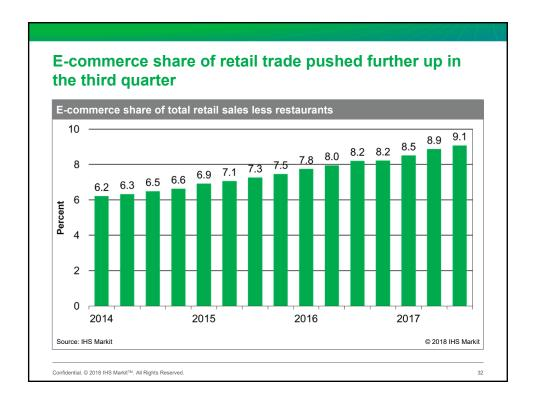


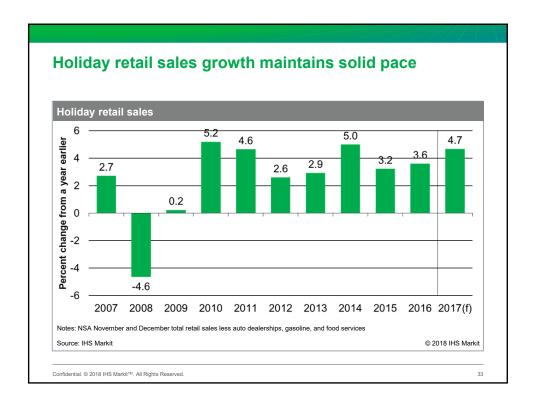


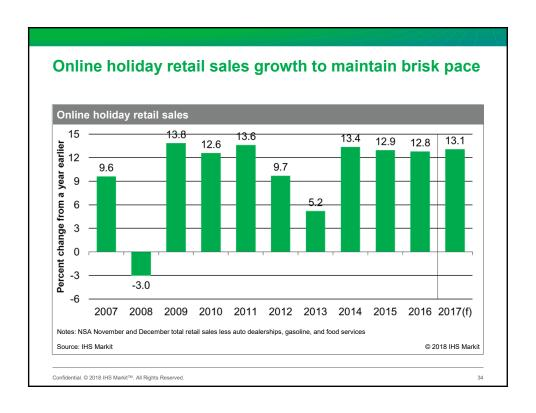
## Clicks outpacing the bricks

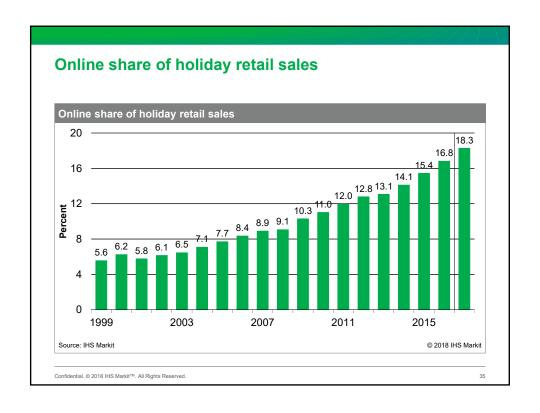
Confidential. © 2018 IHS Markit™. All Rights Reserved

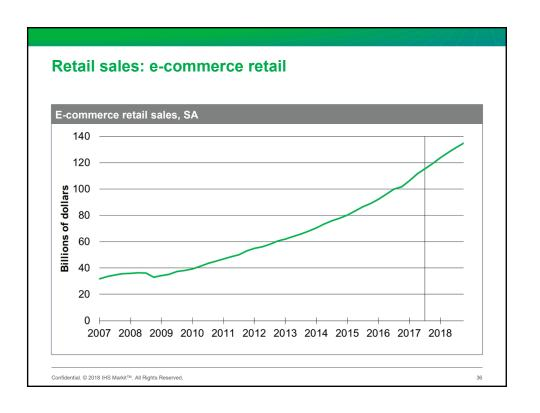
31

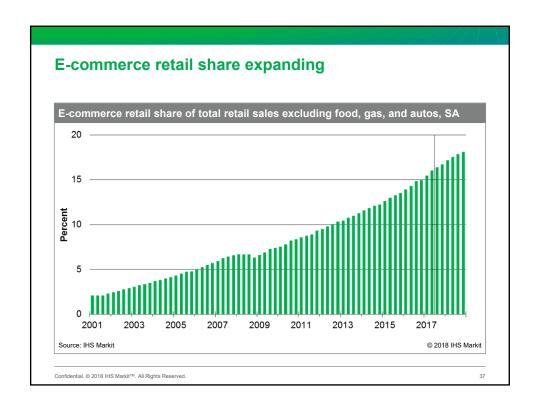


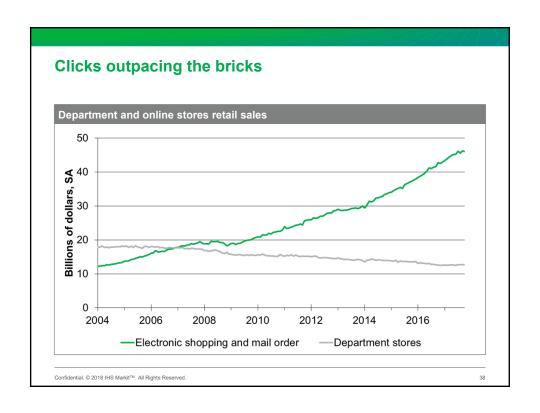


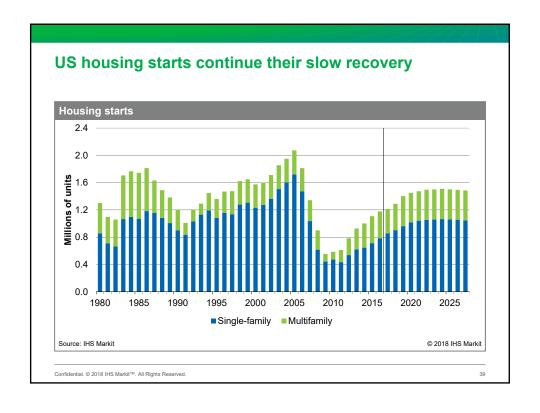


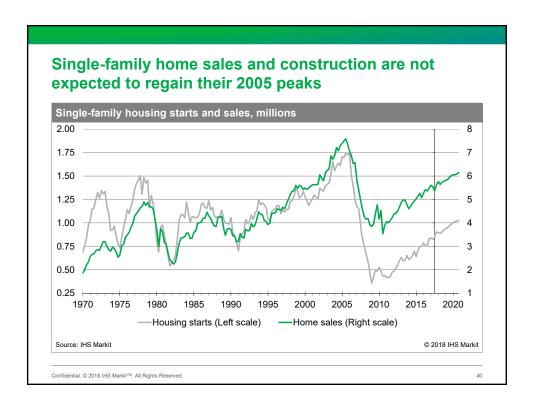


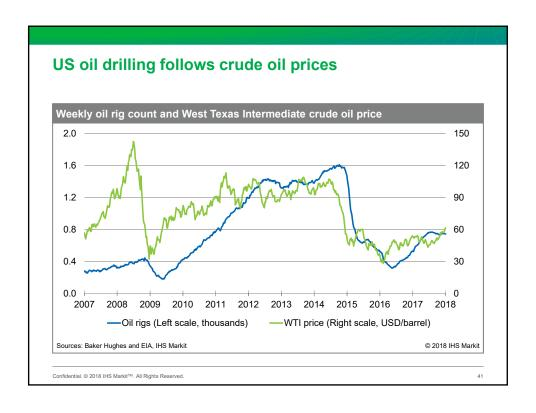


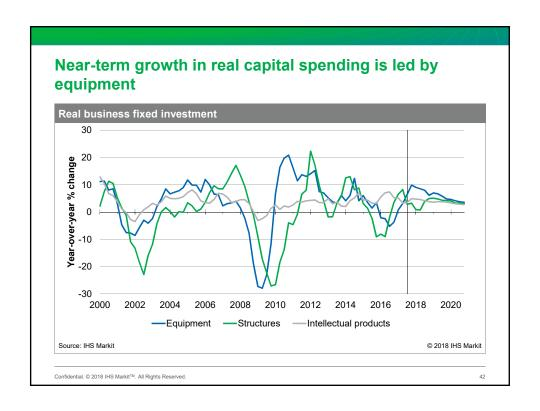


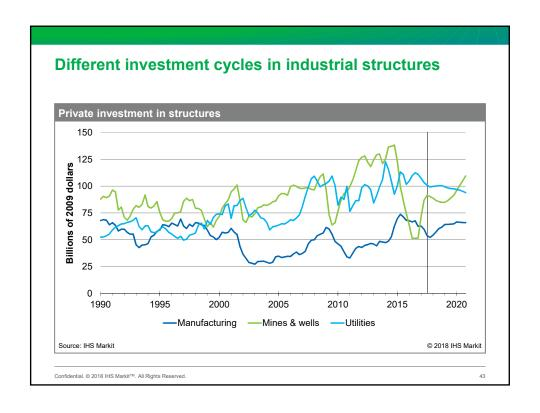


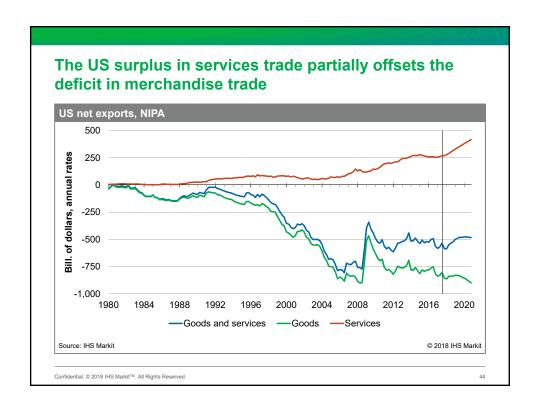


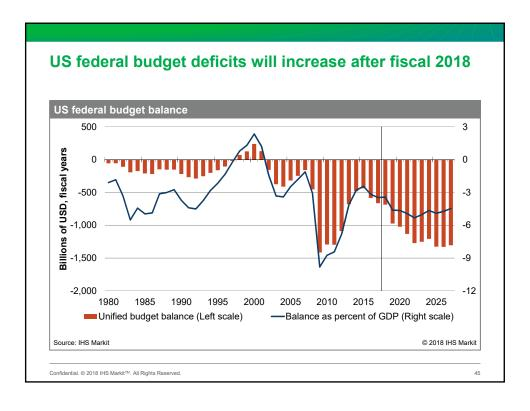












### **Bottom line for the US economy**

- With personal and corporate income tax cuts enacted, the forecast of real GDP growth has been raised to 2.7% in 2018 and 2.6% in 2019.
- Consumer spending will be supported by solid gains in employment, real disposable incomes, and household net worth.
- Business fixed investment will benefit from sustained growth in global markets, along with an improving tax and regulatory environment.
- Due to supply constraints, the recovery in residential construction will proceed on a slow track.
- · Wages and prices will accelerate as labor markets tighten.
- The Fed will gradually raise the federal funds rate to a high near 3.5% in 2021. It later settles back to its longer-run neutral rate of 2.75%.

Confidential. © 2018 IHS Markit™. All Rights Reserved.

46

#### IHS Markit Customer Care

CustomerCare@ihsmarkit.com
Americas: +1 800 IHS CARE (+1 800 447 2273)
Europe, Middle East, and Africa: +44 (0) 1344 328 300
Asia and the Pacific Rim: +604 291 3600

#### Disclaime

The information contained in this generation is confidential. Any unatherited use, discissure, respondencies, or desemination, in it is or in part in any mode of by any means, without the port or the presentation of the influence personation of the Statistic or any of the stillars of the statistic or any of the stati

